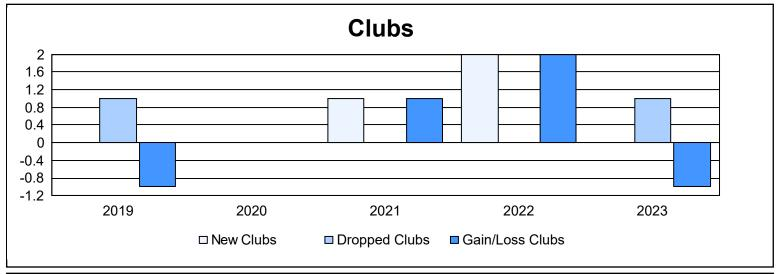
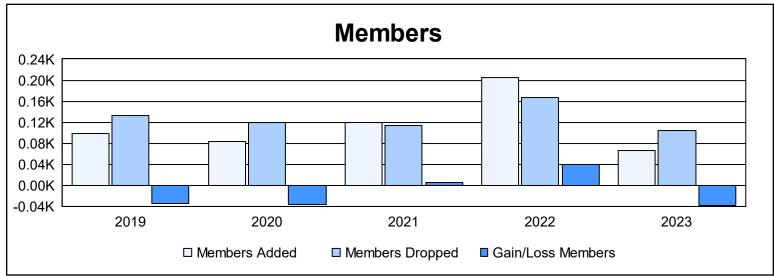
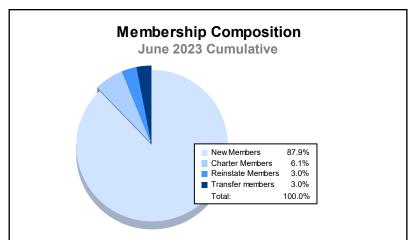
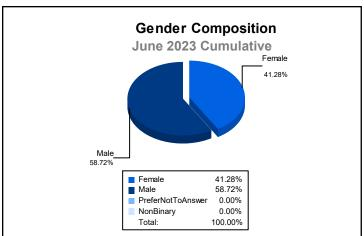
District 11 A1 As of June 2023 Cumulative

Year	New Clubs	Dropped Clubs	Gain/ Loss Clubs	New Members	Charter Members	Reinstate Members	Transfer Members	Total Member Added	Total Members Dropped	Gain/ Loss Members
2018-2019	0	1	-1	80	4	12	3	99	133	-34
2019-2020	0	0	0	53	2	26	3	84	120	-36
2020-2021	1	0	1	86	24	4	5	119	113	6
2021-2022	2	0	2	135	58	7	5	205	166	39
2022-2023	0	1	-1	58	4	2	2	66	104	-38
Average	1	0	0	82	18	10	4	115	127	-13









MBR0065 Page 2 of 2 5/10/2024 0:26:49PM